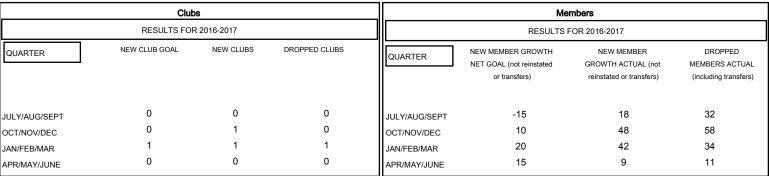


MONTHLY MEMBERSHIP PROGRESS REPORT

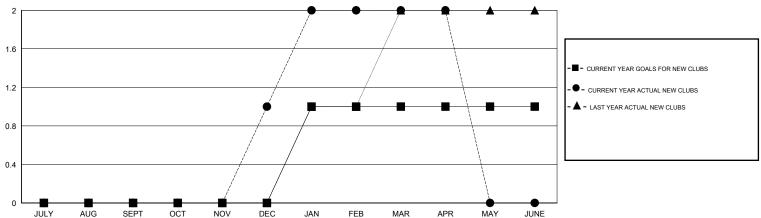
District 20 N

Results as of: 4/30/2017

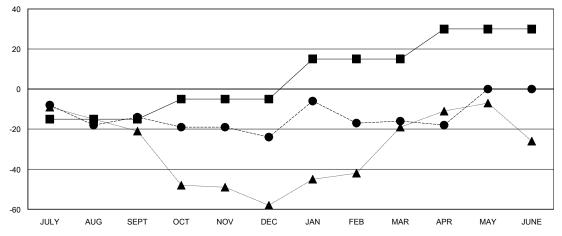




GOALS AND ACTUAL NEW CLUBS CUMULATIVE



GOALS AND ACTUAL MEMBERS CUMULATIVE



| - ■ - NEW MEMBER GROWTH NET GOAL | |
|-----------------------------------|--|
| - ● - NEW MEMBER GROWTH ACTUAL | |
| - ▲ - LAST YEAR MEMBERSHIP ACTUAL | |
| | |

| DROPPED CLUBS: 1 | |
|------------------|-----|
| DROPPED MEMBERS | |
| DECEASED | 17 |
| CLUB CANCELLED | 0 |
| OTHER | 118 |
| TOTAL | 135 |

| 32 CLUBS OF 50 ADDED 1 OR MORE NEW MEMBERS | GENDER DISTRIBU MALE FEMALE | 1,007 (73.66%) 360 (26.34%) |
|---|-------------------------------|--------------------------------|
| CLICK HERE FOR CUMULATIVE MEMBERSHIP DATA | TOTAL FAMILY UNIT MEMBERS | |

DUES

FAMILY MEMBERS PAYING HALF

183

92